













NiceHash

Posts

Wiki

The Latest

Blog Posts

Service Status



Postado por u/Maddy_the_Mad há 11 dias



(l3+)Scrypt Asics unable to mine due to Viabtc being down?

Troubleshooting

All 12 of my Scrypt Asics went suddenly went offline a little while ago. They are still operating it seems but they are unable to mine as the miner keeps giving this error " local0.warn cgminer: Failed to resolve (?wrong URL) ltc.viabtc.com:3333" in the miner log. It is the only thing that i can find that is stopping the machines from mining. I do not know what this viabtc is but when i look for it the website seems to currently be down. So is something going on here? is anyone else having this issue?

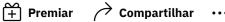
To clarify the pool that i have my machines directed at is the nicehash pool stratum+tcp://scrypt.usa-west.nicehash.com:3333 so i do not understand why it is even trying to connect to this other url that it is failing to do so.

So I was using NH firmware and i guess it's gone bad? Anyway I switched the firmware to BlissZ and now the miner I was testing the issue with is mining just fine. I guess it might be a NH firmware issue.



26 Comments



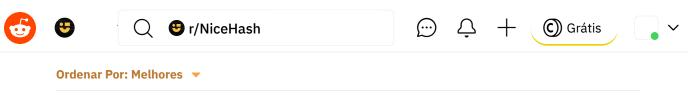


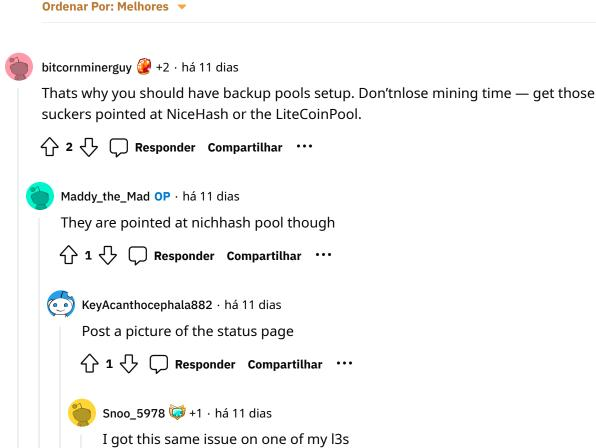
100% de upvotes

Comentar como Brief-Marionberry-79

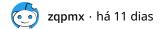
No que está pensando?

1z76.12.2021 21:39









It appears to be DNS problems:

Snoo_5978 6 +1 · há 11 dias

https://dnschecker.org/#A/btc.viabtc.com





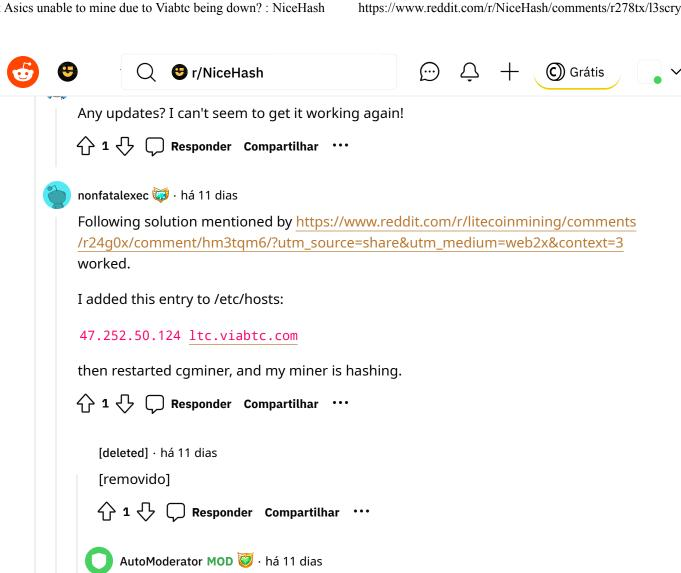
I talked to a couple guys on discord having the same issue their Domain is down

```
\bigcirc 1 \bigcirc Responder Compartilhar \cdots
```



I'm seeing this error message too when my miner stopped working about an hour ago. I'm using the Vnish firmware and the litecoinpool pool.

2 z 7 6.12.2021 21:39



This submission was removed because you have a new account and we get a lot of spam from newly created accounts. Your account must be at least 5 days old to post on NiceHash subreddit.

I am a bot, and this action was performed automatically. Please contact the moderators of this subreddit if you have any questions or concerns.

1 C Responder Compartilhar · · ·

Snoo_5978 💗 +1 · há 11 dias

Where do you add this

↑ 1 ♣ ☐ Responder Compartilhar ···

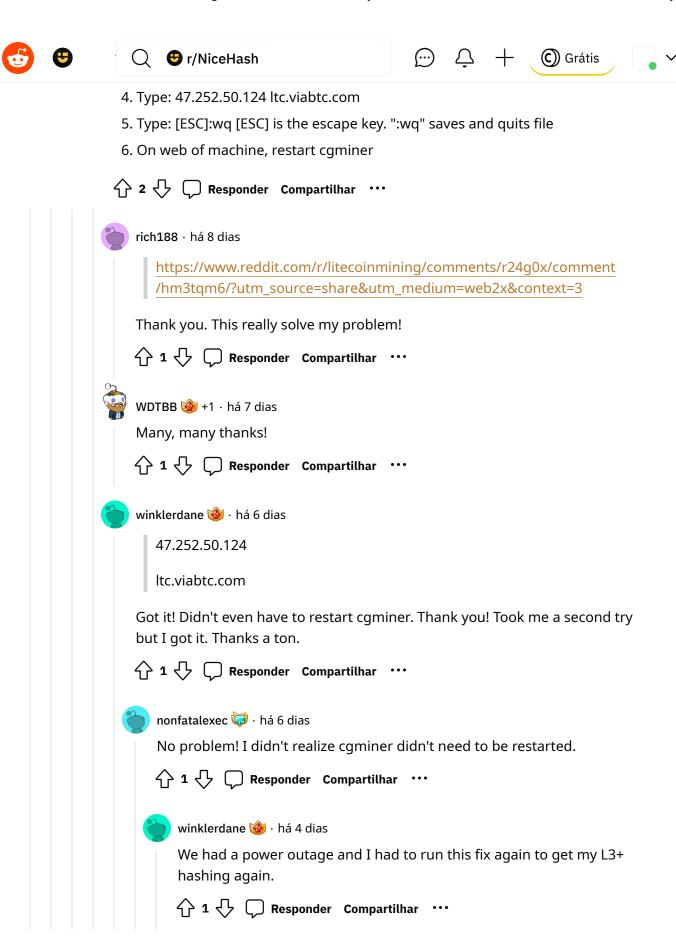
nonfatalexec 🤯 · há 11 dias

You need ssh access to the machine and login with root. Then edit the /etc/hosts file.

Open an ssh terminal:

1. Connect to IP of machine, with user root (same password as web login)

3z76.12.2021 21:39

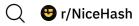




4 z 7 6.12.2021 21:39















OK 101K3, 1 was posting apaated 1 came across for this problem in another charbut thought it best to start a new one specifically for this problem. Basically China have spat the dummy out again snd pulled the plug on several large mining pools. I personally use ViaBTC so this has affected me not being able to access the app or the usual ViaBTC.com website.

I've been following the admins comments from the ViaBTC TG site and below is the latest update from them. I have tried the sites and eventually managed to log on and see my workers for both BTC and LTC. I've successfully pulled funds yesterday from these accounts and for me, the mining pools are still working and earning without any changes. The sites they suggest (ViaBTC.net & ViaBTC.top) both work although it's taken several attempts to access them für to the server traffic flow. They are supposedly moving the servers to Hong Kong which apparently will fix the issue! We will wait and see! Here's what the TH admins have posted for the latest update. Hope this helps. 👍

Sorry for having kept you waiting.

Recently, due to the impact of DNS pollution, some of the users in certain regions experienced abnormal resolution of the ViaBTC domain name (www.viabtc.com) and were unable to access the website properly. After emergency maintenance, ViaBTC has activated a new domain name (www.viabtc.net). If you have ever encountered the above situation, please use the new domain name to visit the website.

Besides, if you have problem using App, please update your ViaBTC App to the latest version.

Simply put, please use (viabtc.net) for visiting website and use(viabtc.top) for mining configuration.

The current available coins: BTC, ETH, LTC, BCH, and Smart Mining, please refer to the mining configuration page https://www.viabtc.net/pool/state

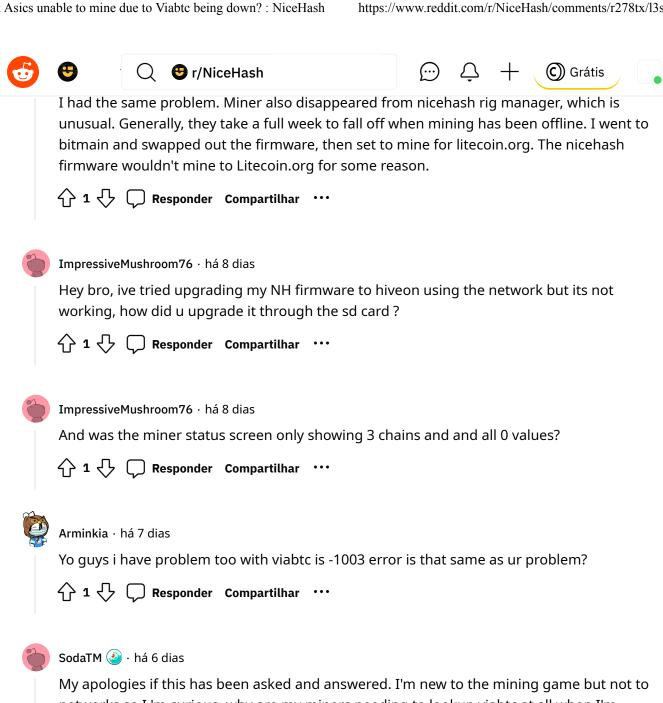
Updated mining URL: BTC: stratum+tcp://btc.viabtc.top:3333 BCH: stratum+tcp://bch.viabtc.top:3333 ETH: stratum+tcp://eth.viabtc.top:3333 LTC: stratum+tcp://ltc.viabtc.top:3333 Smart Mining: stratum+tcp://bitcoin.viabtc.top:3333

For example, if you are mining BTC, your new mining URL would be stratum+tcp://btc.viabtc.top:3333

Please stay tuned for the configuration of more coins later.

↑ 1 → Responder Compartilhar ···

5 z 7 6.12.2021 21:39



networks so I 'm curious, why are my miners needing to lookup viabtc at all when I'm using NiceHash?

Thanks!



jazzyjustinh · há 5 dias

same! I didnt realize nicehash went through viabtc. Both my machines still down right now:(

SodaTM 🕗 · há 5 dias

6 z 7 6.12.2021 21:39















my machines went back online right away.

- 1. You need ssh access to the machine and login with root. Then edit the /etc/hosts file.
- 2. Open an ssh terminal:
- 3. Connect to IP of machine, with user root (same password as web login)
- 4. Type: vi /etc/hosts This opens the /etc/hosts file with the vi editor
- 5. Type: O This adds a line above the current line
- 6. Type: 47.252.50.124 ltc.viabtc.com
- 7. Type: [ESC]:wq [ESC] is the escape key. ":wq" saves and quits file
- 8. On web of machine, restart cgminer"

Thanks!

1 C Responder Compartilhar ···

7 z 7 6.12.2021 21:39